

International STD Research & Reviews

Volume 13, Issue 1, Page 43-62, 2024; Article no.ISRR.114816 ISSN: 2347-5196, NLM ID: 101666147

Burden of HIV on Society Current Management Options and Future Prospective

Daniel M. Mami^{a*}, Kimberly Morton Cuthrell^b and Mehrab Manteghian^c

^a Department of Sociology, Anthropology and Public Health, University of Maryland, Baltimore County, USA. ^b Saint James School of Medicine, USA. ^c The University of Buckingham, Hunter Street, Buckingham, MK18 1EG, United Kingdom.

Authors' contributions

This work was carried out in collaboration among all authors. All authors read and approved the final manuscript.

Article Information

DOI: 10.9734/ISRR/2024/v13i1170

Open Peer Review History:

This journal follows the Advanced Open Peer Review policy. Identity of the Reviewers, Editor(s) and additional Reviewers, peer review comments, different versions of the manuscript, comments of the editors, etc are available here: <u>https://www.sdiarticle5.com/review-history/114816</u>

Review Article

Received: 22/01/2024 Accepted: 27/03/2024 Published: 30/03/2024

ABSTRACT

Nevertheless, there is still a disparity in the availability of antiretroviral therapy (ART), especially in low- and middle-income nations, due to obstacles such as financial constraints, inadequate infrastructure, and on going social stigma. The future outlook for HIV management is optimistic, as current research is dedicated to exploring innovative treatment methods such as long-acting injectable, gene editing medicines, and therapeutic vaccinations. Furthermore, progress in pre-exposure prophylaxis (PrEP) and other preventive measures provide optimism for decreasing the number of new infections. Furthermore, it is crucial to make endeavors towards tackling societal factors that influence health outcomes, such as poverty, education, and gender inequality, as they play a vital role in attaining long-lasting advancements in HIV prevention and care. Notwithstanding these progressions, there are still obstacles to overcome, such as the rise of drug-resistant

Int. STD Res. Rev., vol. 13, no. 1, pp. 43-62, 2024

^{*}Corresponding author: Email: je83534@umbc.edu;

variations, deficiencies in testing and diagnosis, and enduring social obstacles. To tackle these difficulties, a comprehensive strategy is needed that combines biological, behavioral, and structural interventions, with a focus on fairness and human rights. To reduce the impact of HIV/AIDS on society and achieve the objective of ending the epidemic, it is important to continue investing in research, improving health systems, and promoting collaboration across all sectors.

Keywords: Human immunodeficiency virus; economic productivity loss; encompassing healthcare cost; affecting people's health.

1. INTRODUCTION

HIV/AIDS continues to be one of the most dangerous infections affecting people's health worldwide. Since its discovery in the early 1980s, HIV has affected millions of people worldwide, greatly raising morbidity and mortality rates. Understanding the complex nature of HIV can help people create strategies that effectively combat the infection. lessen stigma, boost studies, and enhance the quality of life for those who suffering with HIV [1]. The first HIV infections were reported in the 1980s, which had a big impact on global health. The virus swiftly spread to nearby countries despite first being thought to be an unidentified illness that predominantly affected men. Research in virology, immunology, and public health has advanced significantly as a result of scientists' efforts to comprehend and combat HIV. HIV was once a cause of death, but with the discovery of the virus, the creation of diagnostic tools, and the introduction of Antiretroviral Therapy (ART), it is now a chronic, manageable condition for those who can obtain it [2].

Nevertheless, HIV/AIDS persists as a significant issue in numerous underdeveloped nations with limited resources, causing loss of human life. Over the course of the last three decades, the prevalence of HIV/AIDS has escalated rapidly, making it one of the ten most significant global health challenges [3]. In 2019, the Joint United Nations Program on HIV/AIDS (UNAIDS) documented that there were approximately 38 million individuals living with HIV. Out of this total, around 36.2 million were adults and 1.8 million were children between the ages of 0 and 14. Additionally, approximately 1.7 million people contracted HIV/AIDS for the first time, while 690,000 individuals lost their lives due to diseases related to HIV/AIDS [4]. HIV/AIDS has an impact on the progress and advancement of human development. Due to advancements in medical treatments, the life expectancy of individuals with HIV/AIDS has risen, resulting in a decline in mortality rates. Consequently, many individuals living with HIV/AIDS are now in a

stable health condition. Universal access to HIV/AIDS treatment is lacking, and the likelihood of viable therapies and vaccines remains questionable [5].

HIV belongs to the Lentivirus genus in the specifically Retroviridae family, in the HIV Orthoretrovirinae subgroup [6]. is categorized into two forms, HIV-1 and HIV-2, based on genetic traits and variations in viral antigens. SIV. which stands for simian immunodeficiency virus, belongs to the genus Lentivirus, along with the immunodeficiency viruses found in non-human primates. Based on phylogenetic existina epidemiologic and research, it is inferred that HIV was introduced into the human population between 1920 and 1940. HIV-1 originated from immunodeficiency viruses found in Central African chimpanzees HIV-2 (SIVcpz), while came from immunodeficiency viruses found in West African sooty mangabeys (SIVsm) [7,8].

An important characteristic of the pandemic in the present decade is the growing prevalence of HIV-1 infections in women [9] which also has consequences for the transmission of the virus from mothers to their children. Currently, around 42% of the global population affected by the infection consists of women, with more than 70% of them residing in sub-Saharan Africa. In total, 25% of all newly acquired HIV-1 infections occur in individuals who are under the age of 25. The prevalence of HIV-1 infection is significantly higher in female adolescents compared to their male counterparts, with rates being three to six times greater [10,11]. This disparity is mostly ascribed to the sexual behavior of young women, who tend to engage in relationships with older men. The prevalence of HIV-1 infection in the population, along with factors such as concurrent sexual relationships, partner change, sexual practices, the presence of other sexually transmitted diseases [12-14], and population mobility patterns [14] due to economic reasons or events like natural disasters and wars, all contribute to an increased likelihood of acquiring HIV-1 [15,16]. Recent results support a clear association between the risk of acquiring HIV-1 through sexual activity and occasional use of recreational drugs or alcohol [17].

HIV targets and eradicates the CD4 cells of the immune system, which are the primary cells responsible for combating infections in the body. Decreased CD4 cell count hampers the body's ability to combat infections. If therapy is unsuccessful. HIV can gradually deteriorate the body's immune system and progress to Acquired Immunodeficiency Syndrome (AIDS), a clinical illness characterised by immune system failure that leads to opportunistic infections [18]. On a global scale, the prevalence of HIV and the number of deaths caused by AIDS have gradually decreased over time [19]. This can be ascribed to the life-preserving antiviral medication. HIV is classified into two types, HIV type 1 (HIV-1) and HIV type 2 (HIV-2), based on variations in viral antigens and genetic traits. HIV-1 is highly pathogenic and is the primary driver of the worldwide AIDS epidemic, whereas HIV-2 is less pathogenic and less prevalent, with its clinical manifestations being linked to those of HIV-1 [20]. Significantly, the majority of HIV-2 cases have been documented in nations located in West Africa and have spread to countries that have historical and socio-economic connections to this region [21].

The presence of genetic diversity in HIV-1 is attributed to the error-prone nature of the reverse transcriptase enzyme, recombination events that occur during virus replication, the fast turnover of HIV-1 in the body, and the selective pressures exerted by the immune system [22]. HIV-1 utilizes an intricate process called recombination as a means of survival to evade the immune system. The primary challenge in treating HIV and developing effective medications is the extensive genetic diversity of HIV-1 [23]. This diversity manifests swiftly, with certain variants being perceived as more virulent and displaying resistance to various antiretroviral medicines. The heightened genetic diversity of HIV-1 poses significant challenges in the fields of clinical medicine and public health [24,25].

While HIV-2 is less prevalent worldwide, it significantly contributes to the occurrence of diseases in numerous places. It is most prevalent in West Africa, but due to globalisation, there has been a significant increase in the number of cases in other regions of Africa, Europe, India, and the United States. The latest

global estimate is that there are approximately 1 to 2 million individuals living with HIV-2, although this figure is likely to be lower than the actual number. HIV-2 was initially identified in the United States during the late 1980s [26]. Presently, it is estimated that approximately 1% of individuals living with HIV in the US are infected with HIV-2. Healthcare professionals typically have limited knowledge about HIV-2, and there is a lack of detailed information about the disease. Our current knowledge on the frequency, therapy, and surveillance of this virus is restricted when compared to HIV-1. So far. the strategy to dealing with HIV-2 has mostly been based on information from studies on HIV-1, even though there are significant distinctions between the two [27]. The relatively lower occurrence of HIV-2 in comparison to HIV-1 has led to a scarcity of pharmacological trials or epidemiological studies aimed at addressing the current gaps in our knowledge of HIV-2 care. Due to its worldwide spread. medical professionals must acquire knowledge about the distinctions between HIV-1 and HIV-2, while also maintaining a vigilant mindset regarding HIV-2 in individuals from countries where it is prevalent [28,29].

dissemination of HIV-2 The rapid was accelerated the ongoing colonial bv conflicts in Guinea and other parts of West Africa from the 1960s to the 1970s. Consequently, there was a substantial movement of people across West Africa, as well as a significant number of individuals leaving the region to settle Europe. During ongoing battles, blood in products were extensively utilised for treating injuries, while sexual connections developed personnel between militarv and civilian residents. Additionally, widespread immunisation campaigns were implemented, but without employing contemporary sterilisation techniques [30].

HIV-2 emerged in Guinea Bissau due to these causes and quickly spread to nearby countries and subsequently to distant Portuguese possessions such as Cape Verde, Angola, Mozambique, India, and Brazil. As а consequence, Portugal now has the highest frequency of HIV-2 infection in Europe due to this [31]. Approximately outcome 1.2 million individuals deceased and 2 million individuals acquired new HIV/AIDS infections over a period of one year. Hence, HIV/AIDS is a significant worldwide health challenge [32].

Mami et al.; Int. STD Res. Rev., vol. 13, no. 1, pp. 43-62, 2024; Article no.ISRR.114816

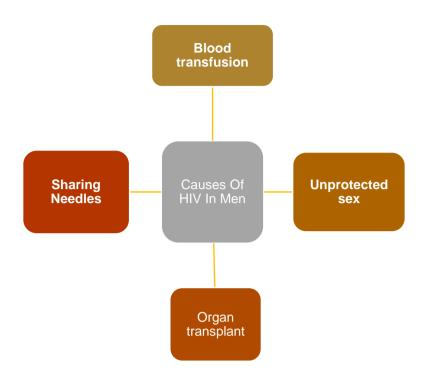


Fig. 1. Major causes of HIV in men

Following implementation of multiple the antiretroviral therapy (ART), **HIV/AIDS** transitioned into chronic condition. а necessitating the provision of extended care and support for affected individuals. HIV/AIDS primarily affects people in their productive years, in contrast to other illnesses [33,34]. HIV/AIDSrelated chronic illness necessitates increased healthcare expenses for households afflicted by the virus. Hence, HIV/AIDS leads to the reduction of savings and productive assets, while also exacerbating the indebtedness of households impacted by HIV [35]. Additionally, the increased healthcare expenses of households result in reduced investments in nutritious food for family members, farming or business ventures, and children's education, Following the implementation of antiretroviral therapy (ART), mortality rates have decreased. However, a significant number of individuals (1.2 million) still succumb to HIV/AIDS annually. Mortality occurring within the productive years of an individual's life is a significant determinant of the economic consequences of HIV/AIDS [35]. The impact of HIV/AIDS at the household level include both direct costs, which include medical and non-medical expenses, and productivity costs, such as the loss of labour time due to the illness of household members who are HIV positive. Additionally, there is also the time spent by others in caring for these individuals [36]. The evidence indicates that HIV/AIDS imposes substantial financial burden on households as they struggle to cover healthcare expenses and compensate for the income they have lost.

According to the latest report from The Joint United Nations Programme on HIV/AIDS, there were 38.4 million individuals living with HIV infections in 2021, and 1.5 million persons contracted HIV as new infections [37]. The introduction of combination antiretroviral therapy has significantly transformed the (cART) progression of HIV infection by effectively lowering the presence of HIV in the bloodstream, rejuvenating the immune system, and enhancing the overall well-being of those living with HIV [37]. HIV treatment currently involves the use of five different classes of antiretrovirals that target various stages of the HIV life cycle. These include entry inhibitors that prevent the attachment of HIV envelope glycoprotein gp120 to CCR5 co-receptors (such as maraviroc) or block cell fusion mediated by HIV gp41 (like enfuvirtide). Additionally, there are nucleoside reverse transcriptase inhibitors (NRTIs) and nonnucleoside reverse transcriptase inhibitors (NNRTIs) that hinder the reverse transcription of viral RNA into cDNA. Furthermore, integrase strand transfer inhibitors (INSTIs) are used to inhibit the integration of proviral DNA into the host genome. Lastly, protease inhibitors (PIs) are employed to impede the protease-mediated cleavage of gag and gag-pol precursors,

resulting in the production of non-infectious virus particles [38]. Nevertheless, the appearance of drug resistance and multidrug resistant strains continues to be a significant factor in the failure of combination antiretroviral therapy (cART), leading to an increased likelihood of HIV-disease progression and death [39]. Drug crossresistance can happen within the same class and impacts all major categories of antiretroviral medicines [40]. The most recent WHO HIV medication Resistance Report reveals а significant rise in the occurrence of acquired and transmitted HIV medication resistance among individuals who have not yet received antiretroviral therapy (ART). This increase poses a significant challenge to achieving the goal of ending the HIV-1 epidemic as a public health concern by 2030 [41].

2. REPLICATION CYCLE OF HIV/AIDS

The Human Immunodeficiency Virus, also known as HIV, is a virus that assaults the immune system. It primarily targets CD4 cells, which are a type of white blood cell that plays an important role in the body's defense against infection. Initially, the HIV virus attaches itself to the surface of CD4 cells by attaching to specific receptors on the cell membrane. This process is known as the "surface attachment." Although the CD4 receptor is one of the principal receptors that HIV utilizes, it is also necessary for HIV to have a coreceptor, which is often either CCR5 or CXCR4, in order to permit entry into the cell. Once it has attached itself to the host cell, HIV will fuse with the membrane of the host cell, thereby releasing its genetic material into this cell. This genetic material, which is made up of RNA, is subsequently transformed into DNA by an enzyme known as reverse transcriptase. This enzyme is a trait that is unique to retroviruses such as HIV. The freshly synthesized viral DNA is then carried into the nucleus of the CD4 cell, where it is integrated into the DNA of the host cell with the assistance of integrase, which is another viral enzyme.

Once it has been integrated, the DNA of the virus becomes an indelible component of the genetic material of the host protein. The machinery of the host cell is responsible for the transcription of the integrated viral DNA into messenger RNA (mRNA), which subsequently quides the production of new viral proteins and the RNA genome. New viral RNA, proteins, and enzymes are assembled into complete viral particles, also known as virions, at the surface of the CD4 cell that is infected with the virus. The freshly constructed virions bud forth from the CD4 cell that is infected, obtaining an envelope that is derived from the membrane of the host cell and is studded with viral glycoproteins such as gp120 and gp41. The immature viral particles go through a process called maturation after they

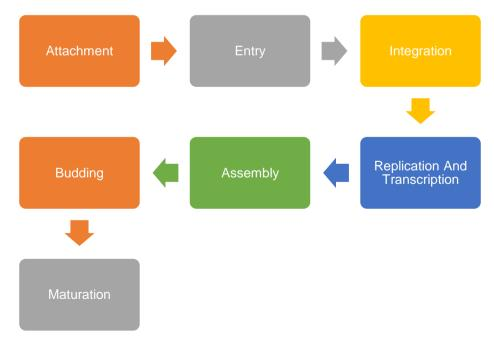


Fig. 2. Replication cycle of HIV/AIDS

have undergone budding. During this process. viral enzymes split big precursor proteins into smaller functional pieces, which ultimately results in mature infectious virions that are capable of infecting other CD4 cells. During this cycle, HIV continues to reproduce and infect new CD4 cells, which ultimately results in a gradual decrease in the immune system's capacity to defend itself against infections and diseases. AIDS, also known as acquired immunodeficiency syndrome, is a condition that is characterized by severe immunodeficiency and vulnerability to opportunistic infections and malignancies. If HIV infection is not treated, it can proceed to AIDS [32]. The overall life cycle of HIV/AIDS is presented in Fig. 3.

3. INCIDENCE AND IMPACT OF THE HIV/AIDS PANDEMIC

HIV, a type of virus that affects humans, continues to be a highly important infectious illness on a global scale. It has a considerable influence on public health, social interactions, and economic progress. Gaining а comprehensive understanding of the epidemiology of HIV is essential for successfully implementing efficient prevention, treatment, and control methods. This article examines the worldwide distribution and patterns of HIV, encompassing trends, factors that contribute to the spread of the virus, groups that are impacted, and the difficulties encountered in preventing and managing HIV [42]. The global HIV/AIDS epidemic is comprised of multiple distinct that are unevenly distributed epidemics throughout sub-Saharan Africa. Each epidemic has its own unique characteristics, which are

influenced by factors such as geography, the specific population affected, the prevalence of risky behaviors and practices, and the timing of the virus's introduction [43]. Furthermore, the epidemic's transmission can be affected by biological factors that either heighten or diminish vulnerability to the virus, modifv the contagiousness of individuals with HIV, and expedite the path from infection to disease and mortality. Biological factors that can contribute to the spread of HIV include the prevalence of common sexually transmitted diseases (STDs), the practice of male circumcision, and the specific viral properties of both HIV-1 and HIV-2, including their many denetic strains [44].

At the time HIV was introduced into chosen groups in sub-Saharan Africa, there were numerous behavioral patterns and biological circumstances that could lead to fast HIV transmission. In a short span of time, significant HIV outbreaks occurred in certain regions, impacting more than 11 million African adults and causing 3 million deaths attributable to AIDS thus far. The World Health Organization predicts that many more fatalities will occur in the coming years. These estimates account for more than two-thirds of the global aggregate of all HIV infections and AIDS cases [45,46]. According to the World Health Organization in 1993, by the year 2000, the number of individuals infected with HIV in Africa is projected to reach 20 million, with a minimum of 8 million deaths from AIDS. The African area will have the most significant impact of HIV in terms of illness and death, as well as significant economic, demographic, and societal ramifications.

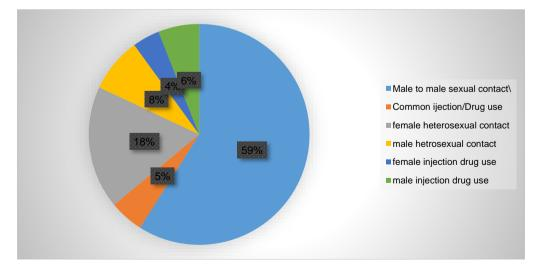


Fig. 3. Core epidimology

Sub-Saharan Africa exhibits geographical. demographic. socioeconomic. and cultural diversity, resulting in varying levels and distribution of HIV infection and AIDS across the continent. Hence, it is arduous. if not unattainable, to make broad generalizations regarding the AIDS epidemic in this particular region. However, certain general characteristics and tendencies are observable [47]. We strive to offer concrete illustrations whenever feasible, while emphasizing that the reported infection rates are relevant solely to the particular population and geographic location mentioned.

Only a limited number of comprehensive seroprevalence studies have been carried out in sub-Saharan Africa, providing mostly information on the populations most susceptible to HIV infection. Furthermore, sentinel surveillance systems have been established to track variations in the prevalence of HIV infection within particular subgroups of the population [48]. These subgroups include individuals engaged in highrisk behaviors, such as women involved in commercial sex work or patients receiving treatment for sexually transmitted diseases. Additionally, the surveillance systems also encompass groups that are more representative of the overall population, such as blood donors and women seeking prenatal care, who are at relatively lower risk of HIV infection [49].

Recent research indicates that the prevalence of HIV is lower in rural areas compared to metropolitan areas. Nevertheless, there is evidence of a rising prevalence of HIV infection in rural regions. Typically, the most prevalent rates of infection are observed in individuals aged 20 to 40, particularly among those with STDs and tuberculosis. Additionally, certain occupational groups, such as long-distance truck drivers, military personnel, and women employed in the commercial sex and entertainment industries (including those working in bars and hotels), are also at higher risk. Commercial sex workers in East and Central Africa have reported HIV infection rates above 80 percent [50,51]. The prevalence of HIV infection among populations of commercial sex workers in specific countries. Undoubtedly, the AIDS epidemic in each country may be perceived as a sequence of epidemics occurring within certain subpopulations, each with different levels of vulnerability. In Nairobi, Kenya, the available data clearly indicate that HIV infection is mostly spreading among commercial sex workers, followed by patients visiting STD clinics, which likely includes many

clients of these sex workers [52]. Ultimately, the virus is seen to be disseminating among the overall populace, as indicated by the initially gradual but progressively increasing transmission among expectant females. HIV resulting immunosuppression, induces in susceptibility to opportunistic infections. These infections that take advantage of opportunities continue to weaken the immune system, making it challenging for the body to defend against new illnesses. Tuberculosis is the prevailing opportunistic disease and significant а contributor to mortality, causing approximately 21 deaths per 100,000 individuals due to HIV infection in Nigeria [53,54]. According to the 2014 Global AIDS Response Country Progress Report, the epidemic has had a widespread impact on children, resulting in around 2.23 million children in the country becoming orphaned due to the infection. According to the most recent figures, around 37.7 million individuals across the globe are currently affected with HIV/AIDS. Although the occurrence of HIV has reached a stable level in various areas, there are still ongoing instances of new infections, which contribute to the ongoing existence of the pandemic. The region of Sub-Saharan Africa continues to have the highest number of persons infected by HIV, with roughly 25.6 million individuals living with the virus [55]. This accounts for almost 68% of the total global burden.

HIV prevalence exhibits significant variation across countries and populations in regions such as Asia, Eastern Europe, and Latin America. Key populations with an elevated risk of contracting HIV include males who engage in sexual activity with other men (MSM), individuals who inject drugs, transgender people, individuals involved in sex work, and prisoners. Within these populations, the prevalence of HIV might be significantly greater than that observed in the overall population, mostly as a result of many social, economic, and behavioral factors.

4. STAGING, PROGNOSIS AND COMPLICATIONS OF HIV

The patients who have HIV and CD4 counts that are more than 200 but lower than 500 do not have AIDS; rather, they are at risk of developing chronic infections in addition to illnesses that are not infectious. Alternately, it is possible to develop diseases such as persistent candidiasis of the mouth or recurrent vaginal candida. Patients have the potential to develop severe outbreaks of herpes simplex or herpes zoster. also known as shingles. In addition, patients are at a greater risk developing malignancies that are significantly more challenging to treat than those that are found in healthy individuals. It is generally accepted that patients with normal CD4 counts (more than 500) enjoy a decent quality of life, with a lifetime that is within four years of that of an individual who does not have HIV. Individuals who have a CD4 count that is lower than 200 are diagnosed with AIDS and are at risk for contracting opportunistic infections. Beginning treatment with HAART often results in a lifespan of two years for the individual. It is possible for these people to have a normal life expectancy if they are treated with antiretroviral drugs and obtain a CD4 count that is higher than 500 [56-59].

When a patient has HIV with a CD4 count that is higher than 500 (which is considered normal), the prediction is that they will have the same life expectancy as someone who does not have HIV. Approximately one to two years is the average amount of time that a person with untreated AIDS can expect to live following the initial opportunistic infection. Antiretroviral therapy has the potential to raise CD4 levels, so transforming the patient's status from that of someone with AIDS to person with HIV [60-62].

5. TRANSMISSION MODES OF HIV

The primary mode of transmission for the virus is through sexual contact between individuals engaged in high-risk heterosexual activities, such as sex workers and their clients, as well as individuals who are already infected with HIV. This demonstrates the probability of HIV infection originating from these specific subpopulation groupings, which has been overlooked until now. Overall, the prevalence of MoT among individuals engaging in high-risk heterosexual activities suggests the development of a focused HIV epidemic among specific subgroups such as female sex workers. The situation gets increasingly precarious as the majority of reported cases have contracted the infection through heterosexual contact with individuals who are HIV-positive. This illustrates that individuals with HIV have either deliberately transferred the virus to their spouses or sexual partners, or unknowingly done so due to their lack of awareness about their own HIV status, primarily because they were diagnosed late.

Recent studies in Bhutan reveal a significant delay in diagnosing HIV patients, as seen by the average time interval of 4 years between first infection and first diagnosis. The majority of individuals were infected between 5 and 8 years before being diagnosed [63-65].

Based on findings from African nations with a widespread HIV epidemic, heterosexual transmission of HIV is predominantly higher among females than males. The gender ratio of infections in African populations with an HIV prevalence level above 1% varies from 1.3:1 in Zambia to 2.21 in the Ivory Coast, as shown by empirical estimations [66]. In addition, the UNAIDS pandemic report indicates that almost 60% of people who have HIV in sub-Saharan Africa are women, resulting in a female-to-male infection ratio of 1.48 [67].

HIV is predominantly spread through unsafe sexual activity, encompassing vaginal, anal, and oral sexual activity [68]. Possible ways of transmission encompass the act of sharing contaminated needles and syringes among individuals who engage in drug injection, transmission from mother to child during pregnancy, childbirth, or nursing, and exposure to infected blood or blood products [69]. The probability of HIV transmission is contingent upon several factors, including the viral load of the infected person, the nature of the sexual the presence of other activity, sexually transmitted diseases (STIs), and the utilization of preventative measures such as condoms and pre-exposure prophylaxis (PrEP). Engaging in high-risk sexual behaviors, such as having several sexual partners, participating in transactional sex, and substance addiction, greatly increases the chances of acquiring HIV [70].

6. SOCIOECONOMIC IMPACT OF HIV/AIDS ON SOCIETY

The socioeconomic consequences of HIV/AIDS are widespread and have a significant and longlasting impact on many aspects of society, ranging from individual households to entire nations. The core of this influence is an intricate network of interrelated outcomes, starting with the overwhelming healthcare expenses borne by both governments and people. The cost of antiretroviral medication, medical care, and support services puts further pressure on healthcare systems that are already under strain,

Mami et al.; Int. STD Res. Rev., vol. 13, no. 1, pp. 43-62, 2024; Article no.ISRR.114816

Stage 1	Stage 2	Stage 3	Stage 4
 Asymptomatic Persistent Generalized lymphadenopathy 	 Moderate Unexpected Weightloss Recurrent respiratory tract infection 	 Unexpected Severe weight loss Persistent Oral candidisis 	HIV wasting syndromePneumonia



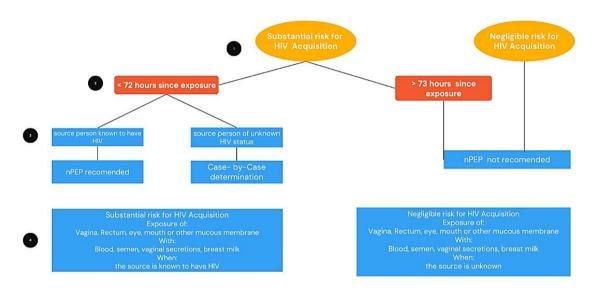


Fig. 5. Prognosis of HIV

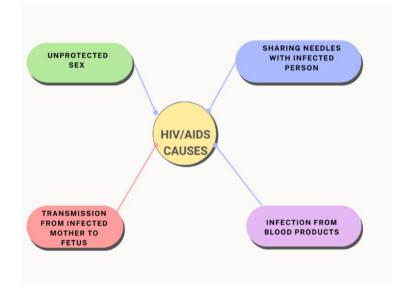


Fig. 6. Common causes of HIV

especially in low- and middle-income countries with limited resources [71]. Simultaneously, the disease negatively impacts productivity by depleting the energy and workforce of individuals through illness and untimely demise. This depletion has a ripple effect on the economy, leading to a scarcity of workers, reduced productivity, and increased labour expenses [72]. Businesses are faced with the consequences of absenteeism and the challenge of finding and training new employees. In addition, the gradual and harmful spread of HIV/AIDS coincides with the harmful presence of poverty, causing a harmful loop in which medical costs, reduced earnings, and increased caring responsibilities push individuals and families into the depths of financial hardship. Consequently, the disease's transmission is intensified when disadvantaged groups face obstacles in obtaining healthcare. education, and preventive services. However, the socioeconomic consequences go beyond just financial burden, spreading across society with the harmful effects of stigma and prejudice. People affected by HIV/AIDS face social stigmatisation, discrimination in the workplace, and barriers to accessing healthcare [73,74]. This creates an environment of marginalisation and exclusion that worsens the impact of the disease. HIV/AIDS disrupts support networks and strains relationships within families and communities. It notably affects vulnerable populations, such as children who have lost their parents to the disease, causing them to experience psychological distress and material difficulties. Moreover, the disease serves as a powerful driver for worsening gender disparities, disproportionately impacting women and girls who face institutional obstacles to obtaining education, economic independence, and healthcare [75].

The intersection of gender inequality and sickness sustains ongoing cycles of vulnerability, lona-term intensifvina the socioeconomic consequences for future generations. However, in the face of the challenging effects of HIV/AIDS on society, there are signs of optimism that arise from focused endeavors to address the disease. including work in prevention, treatment, reducing stigma, and alleviating poverty [76]. Through the strategic allocation of resources, utilization of specialized knowledge, and demonstration of empathy, society can establish a trajectory towards resilience and inclusivity. This trajectory aims to alleviate the impact of HIV/AIDS and create opportunities for a more promising future for all individuals.

7. CURRENT MANAGEMENT STRATE-GIES FOR HIV/AIDS

Managing HIV/AIDS requires a comprehensive approach that includes prevention, treatment, and support services. Considerable care, achievements have been achieved in the past few decades in the fight against the HIV/AIDS epidemic, mostly as a result of improvements in antiretroviral therapy (ART), increased availability of treatment, and focused endeavors to overcome social and institutional obstacles [77,78]. The prevention of new HIV infections continues to be a fundamental aspect of managing HIV/AIDS. Essential measures to prevent something from happening include.

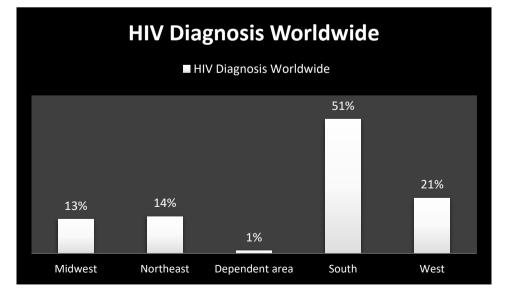


Fig. 7. Percentage of HIV diagnosis World Wide

Mami et al.; Int. STD Res. Rev., vol. 13, no. 1, pp. 43-62, 2024; Article no.ISRR.114816

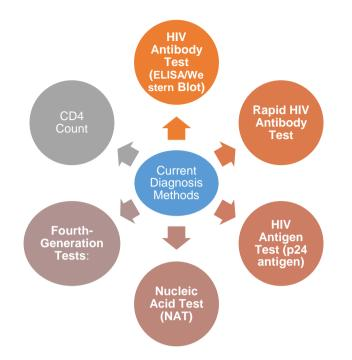


Fig. 8. Management Strategies for HIV/AIDS

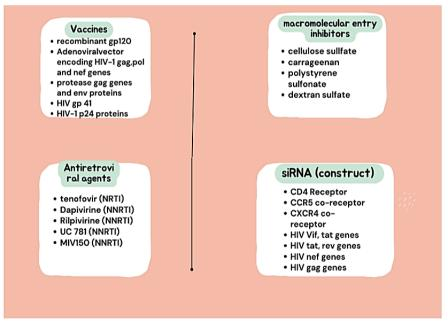


Fig. 9. Modalities available for HIV

Ensuring Safe Sexual Behavior Encouraging the utilization of condoms and promoting safe sexual practices effectively diminishes the likelihood of HIV transmission, particularly among vulnerable populations such as men who engage in sexual activities with other men (MSM), individuals involved in sex work, and those who administer drugs through injection (PWID) [79]. Harm reduction programs to mitigate the spread of HIV among people who inject drugs (PWID), it is beneficial to establish harm reduction initiatives, such as needle exchange programs and opioid replacement therapy. These programs facilitate access to clean injecting equipment and minimize drug-related damage, therefore decreasing the likelihood of HIV transmission [80]. Voluntary Medical Male Circumcision studies have demonstrated that male circumcision effectively decreases the likelihood of heterosexual transmission of HIV. Encouraging the practice of voluntary medical male circumcision in areas with high rates of HIV prevalence can aid in the efforts to limit the spread of the virus [81].

Pre-Exposure Prophylaxis (PrEP) is a preventive measure where HIV-negative individuals take antiretroviral medication to avoid contracting HIV. Consistent use of PrEP has demonstrated excellent efficacy and is advised for those with a high risk of contracting HIV [82,83]. Treatment as Prevention (TasP) is the early initiation of Antiretroviral Therapy (ART) in individuals with HIV. This approach not only enhances their health outcomes but also decreases the likelihood of transmitting the virus to uninfected partners. TasP, or Treatment as Prevention, has played a vital role in HIV prevention initiatives, highlighting the significance of ensuring that everyone has equal access to treatment [84.85]. Assessment and examination early detection of HIV is crucial for promptly starting treatment and minimizina the advancement and spread of the illness. Essential approaches for HIV testing and diagnosis Enhanced Testing Services by expanding the availability of HIV testing services in diverse venues such as healthcare facilities, communitybased organizations, and mobile testing units, we mav effectively target marginalized people and enhance the overall coverage of testing. Implementing regular HIV screening as a standard aspect of medical care, especially in areas with high rates of infection, aids in the identification of undiagnosed cases and facilitates the connection of persons to appropriate care and treatment [86-88]. Fig. 9 shows current modalities available for HIV.

Ensuring the use of HIV self-testing kits enables individuals to privately test for HIV at home, hence decreasing obstacles to testing and reaching communities that may not have access to conventional testing services [89]. Provider-Initiated Testing and Counselling (PITC) involves incorporating HIV testina and counselling into regular healthcare services. This approach guarantees that patients are provided HIV testing during their healthcare visit, which helps in detecting the infection early and connecting the person to appropriate medical care [90].

7.1 Possible Courses of Treatment

Antiretroviral therapy (ART) is the fundamental component of HIV treatment, efficiently reducing the virus, maintaining immune function, and enhancing health outcomes. Crucial elements of HIV treatment encompass ART Initiation Current guidelines advise promptly commencing antiretroviral therapy (ART) upon HIV diagnosis, irrespective of CD4 cell level, to optimise personal health advantages and mitigate HIV transmission to others [91].

First-line and second-line therapy antiretroviral therapy (ART) regimens usually involve the use of three or more antiretroviral medicines from various pharmacological classes. The initial treatment often consists of a combination of two nucleoside reverse transcriptase inhibitors (NRTIs) together with either an integrase strand transfer inhibitor (INSTI) or a non-nucleoside reverse transcriptase inhibitor (NNRTI). If treatment failure occurs or if medication resistance develops, second-line therapy may be necessary [92].

Adherence support guaranteeing compliance with Antiretroviral Therapy (ART) is crucial for the success of therapy [93]. Adherence support services, such as counselling, reminders, and peer support programs, assist persons in following their drug regimens and attaining viral suppression.

Monitoring treatment is crucial to regularly monitor the amount of virus in the body (viral load), the number of CD4 cells, and the overall clinical condition of the patient. This is necessary to evaluate the effectiveness of the treatment, identify cases where the treatment is not working, and make informed decisions for clinical care [94]. People who have HIV may also have coinfections, such as hepatitis B or C, or comorbidities, such as cardiovascular disease or diabetes, which need extra attention and supervision [95].

7.2 Antiretroviral Therapy

Prior to 1996, there were limited antiretroviral treatment choices available for HIV-1 infection. The primary approach to treating HIV-1 involved administering prophylactic measures against prevalent opportunistic infections and addressing AIDS-related diseases. The management of HIV-1 infection underwent a significant

transformation in the mid-1990s with the discovery of drugs that inhibit the reverse transcriptase and protease enzymes, which are crucial for the replication of HIV-1 [96-98]. Additionally, the introduction of drug regimens that combine these inhibitors has improved the effectiveness and long-term sustainability of treatment.

Since the early 1990s, the treatment for HIV-1 has progressed from using single antiviral medications to a more advanced approach that involves administering a combination of antiretroviral agents (ARVs). The introduction of combination therapy, generally referred to as HAART, for the management of HIV-1 infection played a crucial role in decreasing the illness and death rates linked to HIV-1 infection and AIDS. Combination antiretroviral therapy effectively inhibits viral replication and lowers the amount of HIV-1 virus in the bloodstream to levels that cannot be detected by highly sensitive clinical tests. This leads to a notable restoration of the immune system [99-101], as indicated by an increase in CD4+ T-lymphocytes in circulation. Crucially, the use of three antiretroviral medicines that target at least two different molecular targets is the fundamental approach to prevent the development of drug resistance.

A standard initial HIV treatment regimen consists of a combination of at least two drug classes, with a total of three HIV drugs. While this medication does not offer a cure, it can extend the lifespan of patients and decrease the transmission of HIV. The practice of using antiretroviral medication to reduce transmission has become common among HIV-positive individuals who have an HIV-negative partner [102].

Antiretroviral therapy has achieved significant success in transforming HIV into a chronic illness in numerous regions, with the occurrence of AIDS progression becoming uncommon. Research has demonstrated that the implementation of a 3-drug treatment has resulted in a significant reduction, ranging from 60% to 80%, in the occurrence of AIDs, hospitalization, and mortality. The CDC aims to execute a 90-90-90 plan by 2030, which entails achieving a 90% diagnosis rate for HIV, ensuring that 90% of individuals receive therapy, and achieving a 90% suppression rate.

The objective of HIV medications is to inhibit the replication of the HIV virus. Antiretroviral therapy

employs a total of six medication classes [103]. These medications are typically categorized based on the specific phase of the HIV life cycle that they block. Typical combinations consist of two nucleoside reverse transcriptase inhibitors (NRTIs) plus either one non-nucleoside reverse transcriptase inhibitor (NNRTI), a protease inhibitor (PI), or an integrase inhibitor (II). Individuals who come into touch with HIVpositive bodily fluids through skin punctures, injured skin, or direct contact with mucosal membranes are susceptible to transmission. It is advisable to initiate antiviral therapy promptly [104]. The guidelines of the United States Public Health Service suggest initiating preventive treatment within 72 hours after exposure. The suggested treatment plan consists of emtricitabine, tenofovir, and raltegravir for a duration of four weeks. Individuals who have been exposed to HIV should get further HIV testing at 6, 12, and 24 weeks. If the test findings are negative after 24 weeks, the individual is deemed non-infectious. In 2019, the FDA granted approval for the use of tenofovir alafenamide / emtricitabine as pre-exposure prophylaxis (PrEP) for adolescents and adults who weigh a minimum of 77 lb (35 kg) [105]. The term "Recent HIV infection" refers to the period of time that occurs within 6 months after the initial infection. The selection of an HIV treatment regimen is frequently influenced by the potential drug interactions with the patient's current drugs and the undesirable effects they may suffer. Immediate treatment is recommended for pregnant patients to prevent the transfer of HIV from mother to child and safeguard the health of the woman [106,107].

8. FUTURE PROSPECTS

Researchers are making significant progress in comprehending the HIV virus and devising novel strategies to attack it, which bodes well for the future of HIV therapy and prevention. The discovery of long-acting antiretrovirals (ARVs) is a highly anticipated improvement in HIV treatment. These formulations, whether given through injections or implants, have the potential to revolutionise HIV management by providing consistent medication levels and decreasing the need for daily pill regimens. This can enhance adherence to treatment and improve treatment outcomes. Recent clinical trials evaluating the efficacy of long-acting antiretroviral drugs (ARVs) cabotegravir and rilpivirine such have demonstrated encouraging outcomes [108,109]. These findings suggest that these drugs could be used as maintenance therapy for individuals with HIV. In addition, the appearance of broadly neutralizing antibodies (bNAbs) offers a new approach for both treatment and prevention. The efficacy of these antibodies in lowering viral load and delaying viral rebound has been established when used in combination with other antiretroviral drugs, and they are capable of targeting multiple strains of HIV [110]. Current research is dedicated to enhancing the effectiveness. longevity, and administration techniques of broadly neutralizing antibodies (bNAbs) in order to maximize their therapeutic efficacy [111].

Researchers in the field of drug development are currently investigating novel categories of antiretroviral medicines that exhibit enhanced effectiveness. safety, and resistance characteristics. These innovative medications have the potential to overcome current treatment obstacles and combat drug resistance by targeting various stages of the viral lifecycle, such as entrance, replication, and maturation [112]. In addition to advancements in drug development, substantial strides are being achieved in the pursuit of a potent HIV vaccine. Although the virus is intricate and can avoid detection by the immune system, progress in developing and administering vaccines is helping us get closer to achieving this much anticipated objective [112]. Several vaccine candidates, such as viral vector vaccines, DNA vaccines, and protein subunit vaccinations, are now being tested in clinical trials to assess their safety and effectiveness in preventing HIV infection [113]. Despite existing hurdles, such as the requirement for extensive cross-reactivity against many HIV strains, the creation of a potent vaccine would have a transformative impact on efforts to combat HIV/AIDS.

Gene editing technologies, such CRISPR-Cas9, provide a viable pathway for HIV therapy and research aimed at finding a cure. These technologies allow for accurate alteration of the HIV genome inside infected cells, which could potentially result in a functional cure or longlasting remission [114]. Gene editina technologies have the potential to revolutionize HIV management and provide a viable cure by interrupting viral replication, boosting immune responses, and eliminating hidden reservoirs of the virus [115]. Although gene editing techniques are now in the experimental phase, continuous research and clinical trials are enhancing our comprehension of their safety, effectiveness, and suitability for use in clinical settings [116].

Not only are there advancements in treatment methods, but there is also notable development in efforts aimed at preventing HIV. Microbicides are topical substances specifically developed to prevent the transmission of HIV during sexual activity. They show potential as an extra method of prevention, especially for women in situations where using condoms may be difficult [117]. Long-acting pre-exposure prophylaxis (PrEP) formulations, such as injectable medications and implanted devices, have the potential to provide continuous protection against HIV with less frequent administration. thus overcomina challenges related to adhering to daily oral PrEP. These advancements broaden the array of choices accessible for HIV prevention, enabling individuals to select the strategy that most effectively aligns with their requirements and preferences [118].

In addition to biological therapies, digital health technologies and telemedicine are revolutionizing the delivery of HIV care and support services. Mobile health applications, remote monitoring technology, and virtual consultations facilitate remote access to care and support for those living with HIV, therefore mitigating obstacles such as transportation expenses and the social stigma linked to clinic visits. Integrated care models that integrate HIV services with other healthcare services, such as sexual and reproductive health. mental health. and substance use treatment, offer comprehensive and holistic support for individuals living with HIV, addressing their diverse needs and enhancing health outcomes [119].

Community engagement and empowerment are essential for promoting and enhancing HIV treatment and prevention initiatives. Ensuring meaningful engagement of affected people in research. advocacy, and decision-making processes guarantees that solutions are culturally suitable, responsive to community needs, and distributed fairly. Community-based organizations, peer support networks, and grassroots initiatives are essential in reaching marginalized populations, diminishing social disapproval, and fostering consciousness and instruction regarding HIV/AIDS [117].

Ultimately, the future of HIV treatment and prevention is marked by a wide range of inventive strategies, including new antiretroviral medications, vaccines, gene editing techniques, and digital health solutions. These discoveries have the capacity to revolutionize the HIV/AIDS situation, providing new optimism for people living with HIV and communities impacted by the pandemic. To attain the aim of ending the HIV/AIDS pandemic, it is crucial to continue investing in research, infrastructure, and community engagement. These investments will help convert scientific discoveries into practical improvements in HIV outcomes.

9. CONCLUSION

With the ongoing changes in HIV/AIDS treatment and prevention, we are on the verge of significant advancements making towards achieving a world free of HIV/AIDS. Through years of research, invention, and team effort, we are now closer than ever to accomplishing this ambitious objective. Advancements in antiretroviral therapy, such as the creation of long-acting ARVs and broadly neutralizing provide new opportunities antibodies, for efficiently controlling the virus and enhancing the well-being of people with HIV. Advancements in prevention techniques, such as the development long-acting PrEP formulations of and microbicides, enable individuals to effectively safeguard themselves against HIV transmission and decrease the number of new infections. In addition to biological therapies, the use of digital health solutions, community participation, and integrated care models is transforming the way HIV services are provided, guaranteeing fair and equal access to care and support for everyone. Nevertheless, our pursuit of a future free from HIV/AIDS is not devoid of obstacles. Progress is hindered by stigma, prejudice, and institutional hurdles, especially among marginalized and underprivileged people. То tackle these difficulties, it is necessary to make a focused and coordinated attempt to uphold human rights. diminish disparities, and cultivate inclusive communities that enable all individuals to obtain the necessary resources and assistance to flourish. Through the utilization of scientific advancements, innovative approaches, and the mobilization of communities, we have the ability to conquer these challenges and pave the way for a future in which HIV/AIDS no longer poses a risk to global health and well-being. Collectively, we have the chance to construct a society in which each person may exist without being affected by the negative consequences of HIV/AIDS, where optimism prevails over hopelessness, and where empathy and unity lead us towards a more promising tomorrow for everyone.

CONSENT AND ETHICAL APPROVAL

It is not applicable.

COMPETING INTERESTS

Authors have declared that no competing interests exist.

REFERENCES

- 1. Vandergeeten C, et al. Interleukin-7 promotes HIV persistence during antiretroviral therapy. Blood. 2013;121(21): 4321-4329.
- 2. Mendoza P, et al. Antigen-responsive CD4+ T cell clones contribute to the HIV-1 latent reservoir. J Exp Med. 2020;217(7).
- 3. Naeli P, et al. The role of MicroRNAs in lung cancer: implications for diagnosis and therapy. Curr Mol Med. 2020;20(2):90-101.
- 4. Sadiku MNO. Artificial intelligence. IEEE Potent. 1989;35–39.
- 5. Artificial intelligence. Commun ACM. 2017;60(2):10–11.
- 6. Luciw PA, Harada S. Virology: overview. AIDS. 1998;12:S1-S3.
- 7. Gao F, et al. Origin of HIV-1 in the chimpanzee Pan troglodytes troglodytes. Nature. 1999;397(6718):436-441.
- 8. Sharp PM, Hahn BH. Origins of HIV and the AIDS pandemic. Cold Spring Harb Perspect Med. 2011;1(1).
- 9. Quinn TC, Overbaugh J. HIV/AIDS in women: an expanding epidemic. Science. 2005;308(5728):1582-1583.
- 10. Karim QA, Karim SSA. The evolving HIV epidemic in South Africa. Int J Epidemiol. 2002;31(1):37-40.
- 11. Shisana O, Davids A. Correcting gender inequalities is central to controlling HIV/AIDS. SciELO Public Health. 2004; 812-812.
- Siegfried N, et al. The Cochrane Library: Male circumcision for prevention of heterosexual acquisition of HIV in men; 2003.
- Korenromp E, et al. Determinants of the impact of sexually transmitted infection treatment on prevention of HIV infection: a synthesis of evidence from the Mwanza, Rakai, and Masaka intervention trials. J Infect Dis. 2005;191(Supplement_1): S168-S178.
- 14. Bloom SS, et al. Community effects on the risk of HIV infection in rural Tanzania. Sex Transm Infect. 2002;78(4):261-266.

- Hayes R, Weiss H. Understanding HIV epidemic trends in Africa. Science. 2006; 311(5761):620-621.
- 16. Karim QA, et al. Seroprevalence of HIV infection in rural South Africa. AIDS. 1992; 6(12):1535-1540.
- Buchbinder SP, et al. Sexual risk, nitrite inhalant use, and lack of circumcision associated with HIV seroconversion in men who have sex with men in the United States. JAIDS J Acquir Immune Defic Syndr. 2005;39(1):82-89.
- Daw M, et al. Dau in association with the Libyan Study Group of Hepatitis & HIV. Seroprevalence of HBV. HCV; 2014.
- 19. Blood GAC. Human immunodeficiency virus (HIV). Transfus Med Hemother. 2016; 43(3):203.
- 20. Santoro MM, Perno CF. HIV-1 genetic variability and clinical implications. Int Sch Res Notices. 2013;2013.
- 21. Tchounga B, et al. Mortality and survival patterns of people living with HIV-2. Curr Opin HIV AIDS. 2016;11(5):537-544.
- Désiré N, et al. Characterization update of HIV-1 M subtypes diversity and proposal for subtypes A and D sub-subtypes reclassification. Retrovirology. 2018;15: 1-7.
- 23. Burke DS. Recombination in HIV: an important viral evolutionary strategy. Emerg Infect Dis. 1997;3(3):253.
- Sides TL, et al. HIV-1 subtype diversity in Minnesota. J Infect Dis. 2005;192(1): 37-45.
- 25. Tatt ID, et al. The public health significance of HIV-1 subtypes. AIDS. 2001;15:S59-S71.
- 26. Akter S, et al. Analytics-based decisionmaking for service systems: A qualitative study and agenda for future research. Int J Inf Manage. 2019;48.
- 27. Akter S, Wamba SF. Big data analytics in E-commerce: A systematic review and agenda for future research. Electron Markets. 2016;26.
- Ashwell ML. The digital transformation of intelligence analysis. J Financ Crime. 2017;24.
- 29. Davenport TH, Ronanki R. Artificial intelligence for the real world. Harv Bus Rev. 2018;96.
- 30. LeCun Y, Bengio Y, Hinton G. Deep learning. Nature. 2015;521.
- 31. World population prospects: the 2002 revision. New York: United Nations; 2002.

- Shcherbatova O, et al. Modeling of the HIV-1 Life Cycle in Productively Infected Cells to Predict Novel Therapeutic Targets. Pathogens. 2020;9(4).
- Bell C, Devarajan S, Gersbach H. The long-run economic costs of AIDS: A model with an application to South Africa. World Bank Econ Rev. 2006;20(1):55-89.
- Kumarasamy N, et al. Financial burden of health services for people with HIV/AIDS in India. Indian J Med Res. 2007;126(6): 509-517.
- 35. Duraisamy P, et al. Costs and financial burden of care and support services to PLHA and households in South India. AIDS Care. 2006;18(2):121-127.
- 36. Bertozzi S, Forsythe S, Marlink R. The economic impacts of HIV/AIDS on households and economies. 2008.
- Abdel-Mohsen M, et al. Human galectin-9 is a potent mediator of HIV transcription and reactivation. PLoS Pathog. 2016; 12(6):e1005677.
- De Clercq E, Li G. Approved antiviral drugs over the past 50 years. Clin Microbiol Rev. 2016;29(3):695-747.
- Galli L, et al. Burden of disease in PWH harboring a multidrug-resistant virus: data from the PRESTIGIO registry. Open Forum Infect Dis. 2020.
- Puertas MC, et al. Pan-resistant HIV-1 emergence in the era of integrase strandtransfer inhibitors: a case report. Lancet Microbe. 2020;1(3):e130-e135.
- 41. Ackerman P, et al. Long-term efficacy and safety of fostemsavir among subgroups of heavily treatment-experienced adults with HIV-1. AIDS. 2021;35(7):1061-1072.
- Global 42. Burden of Diseases HIV Collaborators. Global. regional. and incidence, national prevalence. and mortality of HIV, 1980–2017, and forecasts to 2030, for 195 countries and territories: a systematic analysis for the Global Burden of Diseases, Injuries, and Risk Factors Study 2017. Lancet HIV. 2019;6.
- 43. Ayerdi Aguirrebengoa O, et al. Risk factors associated with sexually transmitted infections and HIV among adolescents in a reference clinic in Madrid. PLoS One. 2020;15(2):e0228998.
- 44. Beyrer C, et al. The increase in global HIV epidemics in MSM. AIDS. 2013;27(17): 2665-2678.
- 45. Eisinger RW, Fauci AS. Ending the HIV/AIDS pandemic. Emerg Infect Dis. 2018;24(3):413-416.

- 46. Elgalib A, et al. The epidemiology of HIV in Oman, 1984–2018: a nationwide study from the Middle East. J Epidemiol Glob Health. 2020;10(1):31-37.
- 47. Jonas A, et al. HIV prevalence, risk factors for infection, and uptake of prevention, testing, and treatment among female sex workers in Namibia. J Epidemiol Glob Health. 2020;10(1):14-20.
- 48. Khan G, Hashim MJ. Burden of virusassociated liver cancer in the Arab world, 1990–2010. Asian Pac J Cancer Prev. 2015;16(6):2657-2662.
- 49. Mahy M, et al. HIV estimates through 2018: data for decision-making. AIDS. 2019;33(Suppl 3):S203-S211.
- 50. Memish ZA, et al. Knowledge and attitudes about HIV/AIDS in illegal residents in the Kingdom of Saudi Arabia. J Glob Infect Dis. 2015;7(1):8-14.
- 51. Murray CJL, et al. Global, regional, and national incidence and mortality for HIV, tuberculosis, and malaria during 1990– 2013: a systematic analysis for the Global Burden of Disease Study 2013. Lancet. 2014;384(9947):1005-1070.
- 52. Sahlu I, et al. HIV status, knowledge of mother-to-child transmission of HIV and antenatal care use among Ethiopian women. J Epidemiol Glob Health. 2014;4(3):177-184.
- 53. Nguyen VK, et al. Incidence of sexually transmitted infections before and after preexposure prophylaxis for HIV. AIDS. 2018;32(4):523-530.
- 54. Rehle TM, et al. A decline in new HIV infections in South Africa: estimating HIV incidence from three national HIV surveys in 2002, 2005 and 2008. PLoS One. 2010;5(6):e11094.
- Show KL, et al. HIV testing among general population with sexually transmitted infection: findings from Myanmar demographic and health survey (2015–16). J Epidemiol Glob Health. 2020;10(1): 66-71.
- 56. Constantine P, Diaz P. Global sensitivity metrics from active subspaces. Reliab Eng Syst Saf. 2017;162:1-11.
- 57. Crepaz N, et al. Estimated time from HIV infection to diagnosis and diagnosis to first viral suppression during 2014–2018. AIDS. 2021;35(9):1371-1381.
- 58. Diaz P, et al. A modified SEIR model for the spread of Ebola in Western Africa and metrics for resource allocation. Appl Math Comput. 2018;324:218-226.

- 59. Hernandez-Vargas EA, Colaneri P, Middleton RH. Switching strategies to mitigate HIV mutation. IEEE Trans Control Syst Technol. 2014;22(3):1024-1032.
- 60. Hernandez-Vargas EA, Middleton RH. Modeling the three stages in HIV infection. J Theor Biol. 2013;320:97-107.
- 61. Jones E, et al. Analysis and simulation of the three-component model of HIV dynamics. SIURO. 2014;2.
- 62. Lau J, et al. Clinical trials of antiretroviral treatment interruption in HIV-infected individuals. AIDS. 2019; 33(14): 2179-2192.
- 63. Khandu L, Dhakal GP, Lhazeen K. Baseline CD4 count and the time interval between the initial HIV infection and diagnosis among PLHIV in Bhutan. Immunity, Inflammation and Disease. 2021;9(3):883-890.
- 64. Lee F, Amin J, Carr A. Efficacy of initial antiretroviral therapy for HIV-1 infection in adults: a systematic review and metaanalysis of 114 studies with up to 144 weeks' follow-up. PLoS ONE. 2014;9(5):e97482.
- 65. Martinez K, Pankavich S, Brown G. Spatially- heterogeneous embedded stochastic SEIR models for the 2014–2016 Ebola outbreak in West Africa. Spatial Spatio-temporal Epidemiol. 2022;41: 100465.
- 66. Reniers G, Armbruster B, Lucas A. Sexual networks, partnership mixing, and the female-to-male ratio of HIV infections in generalized epidemics: An agent-based simulation study. Demographic research. 2015;33:425-450.
- 67. UNAIDS. Global report: UNAIDS report on the global AIDS epidemic 2012. 2012.
- The mode of delivery and the risk of vertical transmission of human immunodeficiency virus type 1. N Engl J Med. 1999;340(13):977-987.
- 69. Prevention of mother to child transmission of HIV. Indian J Pediatr. 2004;71(2): 161-164.
- Ahmed F, Clemens J, Rao M. Communitybased evaluation of the effect of breastfeeding on the risk of microbiologically confirmed or clinically presumptive shigellosis Bangladeshi children. J Pediatr. 1992;90(3):406-411.
- 71. Jain V, et al. Dynamic handwritten signature and machine learning based identity verification for keyless cryptocurrency transactions. Journal of

Discrete Mathematical Sciences and Cryptography. 2019;22(3):441-456.

- Karafiloski E, Mishev A. Blockchain solutions for big data challenges: A literature review. In IEEE EUROCON 2017-17th International Conference on Smart Technologies. IEEE. 2017:763–768.
- 73. Kim SK, Huh JH. Artificial neural network blockchain techniques for healthcare system: Focusing on the personal health records. Electronics. 2020;9(2):293.
- Klinker K, Wiesche M, Krcmar H. Digital transformation in health care: Augmented reality for hands-free service innovation. Information Systems Frontiers. 2019;22(2): 439-454.
- Abdulsalam S. Macroeconomic effects of HIV/AIDS prevalence and policy in Nigeria: A simulation analysis. Forum for Health Economics and Policy. 2010;13(1):1-20.
- 76. Gezahegn M, Upadhyay M. The effect of HIV/AIDS on economic growth of southern African countries. Asian Economic and Financial Review. 2014;4(9):1191-1205.
- 77. Mitchell B, Laws E, Ndhlovu L. Impact of myeloid reservoirs in HIV cure trials. Curr HIV/AIDS Rep. 2019;16(5):375-381.
- Pankavich S. The effects of latent infection on the dynamics of HIV. Differ Equ Dyn Syst. 2016;24(3):275-284.
- 79. Barouch DH, et al. Therapeutic efficacy of potent neutralizing HIV-1-specific monoclonal antibodies in SHIV-infected rhesus monkeys. Nature. 2013;503(7475): 224-228.
- Bruner KM, et al. A quantitative approach for measuring the reservoir of latent HIV-1 proviruses. Nature. 2019;566(7742): 120-125.
- 81. Eyal N. How to address the risk of HIV transmission in remission studies with treatment interruption: the low-hanging fruit approach. J Infect Dis. 2019;220 (Supplement_1):S76-S79.
- Pankavich S, Loudon T. Mathematical analysis and dynamic active subspaces for a long term model of HIV. Math Biosci Eng. 2017;14(2):469-503.
- 83. Pankavich S, Neri N, Shutt D. Bistable dynamics and Hopf bifurcation in an early stage model of HIV infection. Discrete Contin Dyn Syst B. 2020;25.
- 84. Frange P, et al. HIV-1 virological remission lasting more than 12 years after interruption of early antiretroviral therapy in a perinatally infected teenager enrolled in the French ANRS EPF-CO10 paediatric

cohort: a case report. Lancet HIV. 2016;3(1):e49-e54.

- 85. Gaillard S, et al. Sustained elite suppression of replication competent HIV-1 in a patient treated with rituximab based chemotherapy. J Clin Virol. 2011;51(3): 195-198.
- Pankavich S, Neri N, Shutt D. Bistable dynamics and Hopf bifurcation in an early stage model of HIV infection. Discrete Contin Dyn Syst B. 2020;25(5): 1831-1854.
- 87. Xia X. Modelling of HIV infection: vaccine readiness, drug effectiveness and therapeutical failures. J Process Control. 2007;17(2):120-129.
- Beardsley J, Hoang NLT, Kibengo FM. Do intracerebral cytokine responses explain the harmful effects of dexamethasone in human immunodeficiency virus-associated cryptococcal meningitis? Clin Infect Dis. 2019;68(4):677-678.
- Crowell TA, Gebo KA, Blankson JN. Hospitalization rates among HIV elite controllers and persons with medically controlled HIV infection. J Infect Dis. 2015; 211(11):1692-1702.
- 90. Chai Z, et al. Analysis of the efficacy and related factors of ventriculoperitoneal shunt for AIDS with cryptococcal meningitis. Front Surg. 2022;9:802222.
- 91. Chang CC, Dorasamy AA, Gosnell BI. Clinical and mycological predictors of cryptococcosis-associated immune reconstitution inflammatory syndrome. AIDS. 2013;27(13):2089-2099.
- 92. Leon A, Perez I, Ruiz-Mateos E. Rate and predictors of progression in elite and viremic HIV-1 controllers. AIDS. 2016; 30(8):1209-1218.
- 93. Gunthard HF, Saag MS, Benson CA. Antiretroviral drugs for treatment and prevention of HIV infection in adults: 2016 recommendations of the International Antiviral Society–USA Panel. JAMA. 2016; 316(2):191-210.
- 94. Freund NT, Wang H, Scharf L. Coexistence of potent HIV-1 broadly neutralizing antibodies and antibodysensitive viruses in a viremic controller. Sci Transl Med. 2017;9(373):eaal2144.
- 95. Ellis J, Bangdiwala AS, Cresswell FV. The changing epidemiology of HIV-associated adult meningitis, Uganda 2015–2017. Open Forum Infect Dis. 2019;6(3):ofz105.
- 96. Collier AC, et al. Treatment of human immunodeficiency virus infection with

saquinavir, zidovudine, and zalcitabine. N Engl J Med. 1996;334(16):1011-1018.

- 97. D'Aquila RT, et al. Nevirapine, zidovudine, and didanosine compared with zidovudine and didanosine in patients with HIV-1 infection: a randomized, double-blind, placebo-controlled trial. Ann Intern Med. 1996;124(12):1019-1030.
- 98. Staszewski S, et al. Virological and immunological analysis of a triple combination pilot study with loviride, lamivudine and zidovudine in HIV-1infected patients. Aids. 1996;10(5):F1-F7.
- Autran B, et al. Positive effects of combined antiretroviral therapy on CD4+ T cell homeostasis and function in advanced HIV disease. Science. 1997;277(5322): 112-116.
- 100. Komanduri KV, et al. Restoration of cytomegalovirus-specific CD4+ T-lymphocyte responses after ganciclovir and highly active antiretroviral therapy in individuals infected with HIV-1. Nat Med. 1998;4(8):953-956.
- 101. Lederman MM, et al. Immunologic responses associated with 12 weeks of combination antiretroviral therapy consisting of zidovudine, lamivudine, and ritonavir: results of AIDS Clinical Trials Group Protocol 315. Journal of Infectious Diseases, 1998;178(1):70-79.
- 102. Ellis J, et al., Cryptococcal meningitis and tuberculous meningitis co-infection in HIVinfected Ugandan adults. Open Forum Infect Dis. 2018;5.
- 103. Flynn AG, Meya DB, Hullsiek KH. Evolving failures in the delivery of human immunodeficiency virus care: lessons from a Ugandan meningitis cohort 2006–2016. Open Forum Infect Dis. 2017;4.
- 104. Riddell Jt, Amico KR, Mayer KH. HIV Preexposure Prophylaxis: A Review. Jama, 2018;319(12):1261-1268.
- 105. Cowan EA, et al., New York State Department of Health AIDS Institute Clinical Guidelines, in Diagnosis and Management of Acute HIV. 2021, Johns Hopkins University Copyright © Johns Hopkins University HIV Clinical Guidelines Program 2000-2020. All Rights Reserved. The use, reproduction, and distribution of original documents and related graphics from this web site is encouraged provided that full credit of source accompanies all uses, in all forms. Please note that if we have adapted or reproduced copyrighted material from another source, with

permission, we cannot extend permission to reproduce. Links to pages on this site are also encouraged and may be created without seeking permission.: Baltimore (MD).

- 106. Saleska JL, et al., Use of Antiretroviral Therapy During Pregnancy and Adverse Birth Outcomes Among Women Living With HIV-1 in Low- and Middle-Income Countries: A Systematic Review. J Acquir Immune Defic Syndr. 2018; 79(1): 1-9.
- 107. O'Donovan, K. and T.I. Emeto, Mother-tochild transmission of HIV in Australia and other high-income countries: Trends in perinatal exposure, demography and uptake of prevention strategies. Aust N Z J Obstet Gynaecol. 2018; 58(5): 499-505.
- 108. Choi H, et al., Cost-effectiveness analysis of pre-exposure prophylaxis for the prevention of HIV in men who have sex with men in South Korea: A mathematical modelling study. Scientific Reports. 2020;10.
- 109. Choi SK, et al. A multidimensional model of sexual empowerment among young black men who have sex with men: A latent profile analysis. AIDS and Behavior. 2021;25.
- 110. Herrick AL, et al. Resilience as a research framework and as a cornerstone of prevention research for gay and bisexual men: Theory and evidence. AIDS and Behavior. 2014;18.
- 111. Haddow LJ, et al., Incidence, clinical spectrum, risk factors and impact of HIV-associated immune reconstitution inflammatory syndrome in South Africa. PLoS ONE. 2012;7.
- 112. Kim JM, et al. Mode of human immunodeficiency virus transmission in Korea: The Korea HIV/AIDS cohort study. Korean Journal of Medicine. 2019;93.
- 113. Moody RL, et al. Internalized homophobia and drug use in a national cohort of gay and bisexual men: Examining depression, sexual anxiety, and gay community attachment as mediating factors. Archives of Sexual Behavior. 2018;47.
- 114. Han X, Liu H, Wang Y. A nomogram for predicting paradoxical immune reconstitution inflammatory syndrome associated with cryptococcal meningitis

among HIV-infected individuals in China. AIDS Res Ther. 2022;19.

- 115. Meanley S, et al., Assessing the role of gay community attachment, stigma, and PrEP stereotypes on young men who have sex with men's PrEP uptake. AIDS and Behavior. 2021;25.
- Hommel B, Sturny-Leclère A, Volant S. Cryptococcus neoformans resists to drastic conditions by switching to viable but nonculturable cell phenotype. PLoS Pathog. 2019;15.
- 117. Mulawa MI, et al., mHealth to reduce HIVrelated stigma among youth in the United States: A scoping review. Mhealth. 2021;7.
- Jarvis JN, Lawrence DS, Meya DB. Singledose liposomal amphotericin B treatment for cryptococcal meningitis. N Engl J Med. 2022;386.
- 119. Visser M, Kotze M, Rensburg MJ. An mHealth HIV prevention programme for youth: Lessons learned from the iloveLife. mobi programme in South Africa. AIDS Care. 2020;32.

© Copyright (2024): Author(s). The licensee is the journal publisher. This is an Open Access article distributed under the terms of the Creative Commons Attribution License (http://creativecommons.org/licenses/by/4.0), which permits unrestricted use, distribution, and reproduction in any medium, provided the original work is properly cited.

Peer-review history: The peer review history for this paper can be accessed here: https://www.sdiarticle5.com/review-history/114816